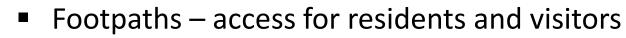


- Residents' outdoor lifestyle, amenity
- Hyde Lane community wiped out
- Traffic issues
- Landscape, tranquillity, ancient woodland
- Loss of wildlife



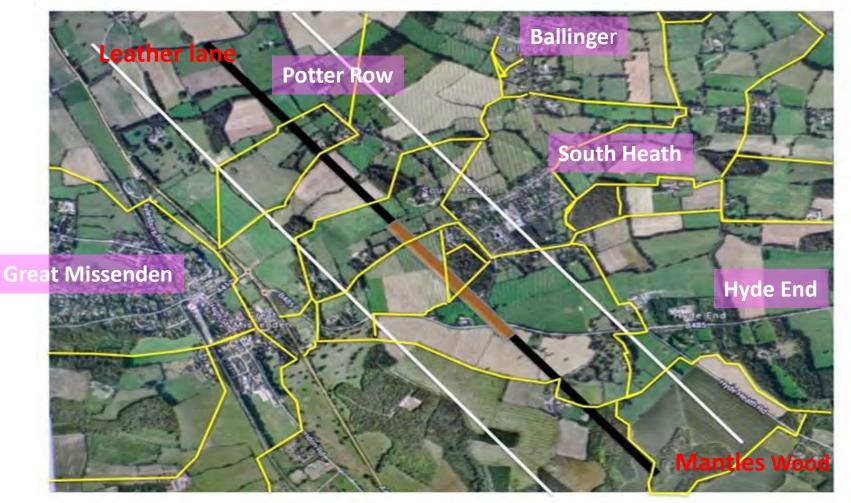


.....and our neighbouring communities are badly affected too A1238 (17) HOC/01809/0019

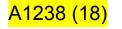
### Impacts

# Footpath connections





.....a Berlin wall for walkers as much as animals



# South Heath community



- "Major adverse community-wide effects" (ES)
  - Disruption: traffic issues; road closures; traffic routes
  - Isolation / dependence on Great Missenden

### Impacts:

- > Noise: construction & operation (portal proximity)
- Amenity: cycling; gym, pub; 5 homes lost; enjoyment of 'own' ancient woodland
- > Dust, dirt, works and trace: all on our doorstep
- Health & welfare issues, and blight

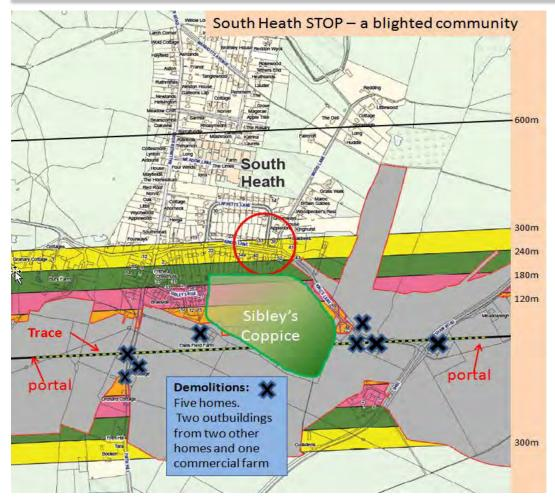


<mark>A1238 (19)</mark>

.....a whole community that is sacrificed for HS2

### South Heath





#### Blight

- Over half the homes within 600m of the line or 1km of the 2 portals.
- A huge worry, especially for elderly. No good just wanting to downsize or move in retirement

......large part of South Heath within 500m, all within 1km A1238 (20) HOC/01809/0022

### South Heath





...the only community in Bucks or AONB the ES says is "significantly affected" A1238 (21) HOC/01809/0023

### Potter Row community



#### Elderly community within 300m of line, trapped & scared

Current impacts; Construction impacts; Operational impacts

Av. age (65+), can't cope with HS2 impacts, but can't move out, and can't outlast it. Trapped in the end of our years.

#### Noise – Green Tunnel ineffective; noise barriers inadequate; the official measure does not capture effect on our lives.

- Isolation / dependence on Great Missenden
- Property damage in construction

Health issues, Anxiety & Stress: people are suffering



.....a grim and stressed end to ones final years HOC/01809/0024



**Impacts:** 





**Bury Farm STOP** 

